SmartCS NS-2250 Console Server Release Notes

Version 3.1

Seiko Solutions Inc.

Table of contents

Version 3.1 (2022/11/18)	1
1 Add LLDP function	1
2 Add private MIB	2
3 Fix a bug that TCP port number becomes default value at startup	2
Version 3.0 (2022/6/20)	3
1 Add REST API function	3
2 Expand tty manage function	3
3 Expand SSH server function	3
4 Fix bug unavailable command via root login(external authentication)	4
5 Fix bug NETDEV WATCHDOG	4
6 Respond to TCP timestamp option vulnerability	4
Version 2.2 (2020/10/30)	5
1 Add SNMP Version 3 function	5
2 Expand supported IPv6 function	5
3 Fix bug related to SNMP response	6
Version 2.1 (2019/10/18)	7
1 Supporting SSH transparent connection (sshxpt)	7
2 Expand exclusion between portd normal session and tty manage function	7
3 Expand tty manage function	8
4 Change identification character of SSH protocol version	8
5 Fix bug related to listen port	8
6 Fix bug tty manage function	8
7 Respond to Linux Kernel (TCP SACK PANIC) vulnerability	8
Version 2.0 (2019/4/12)	9
1 Supporting tty manage function	9
2 Add new commands and option parameters	10
3 Add error message when detecting RTC abnormality	10
4 Fix bug related to the port number of Mail server	10
5 Respond to DoS vulnerability due to resource depletion	10
Version 1.3 (2017/4/14)	11
1 Support for IPv6	11

2 Change the operating specification when accessing the port server by telnet	12
3 Change the specification of sending the mail	12
4 Change the specification of the "traceroute" command	12
5 Fix for the DoS vulnerability	12
Version 1.2 (2016/10/28)	
1 Support for IPsec encryption	13
2 Support for Firewall (ipfilter)	14
3 Enhancement for escape character of Telnet client	15
4 Support for function to change Interface MTU	16
5 Fix for Off-Path TCP Exploits vulnerability (CVE-2016-5696)	16

Version 3.1 (2022/11/18)

Version 3.1 provides following new features and updates.

1 Add LLDP function

LLDP function enables to notify information of NS-2250 to the neighbor devices and to collect information from the neighbor devices.

Specifications of LLDP function are as follows.

It	em	Detail
		The "enable lldp" command enables this function.
		LLDP packet is transmitted and received on eth1 and eth2
Activation		after activation.
		Transmission interval is 30 seconds.
		This activation affects to entire system.
	Chassis ID	MAC address of eth1 is used.
	Port ID	eth1: in the case of sending from eth1
		eth2: in the case of sending from eth2
	Time To Live	120 seconds.
	Port Description	eth1: in the case of sending from eth1
		eth2: in the case of sending from eth2
Transmit	System Name	The hostname configured by "set hostname" command.
Packet(TLV)	System	The same value as "sysDescr" of SNMP.
	Description	The same value as syspesci of Sivivir.
	Management	One each of the IPv4 and IPv6 addresses configured for the
	Address	interface is used. The order of priority is bond1, eth1 and
		eth2.
		And this parameter is not specified when IP address is not
		configured.
		The function supports displaying the following information.
Display Information		- Transmit packet information
		- Receive packet information(summary/detail)

Several commands have been added and the output of some commands has been changed with the addition of this function. Please see "Command Reference" for command details.

2 Add private MIB

The serial number of NS-2250 can now be obtained by SNMP MIB. With the addition of this function, private MIB "NS-ENTITY-CS-MIB" has been added.

3 Fix a bug that TCP port number becomes default value at startup

The bug that NS-2250 restarts with default value of TCP port numbers when TCP port number changes for telnet/SSH/Serial port access are saved in the configuration file(startup config) has been fixed.

With this bug fix, the process when the port number is changed has been revised.

This bug occurs only when the system software after rebooting is v3.0.

Version 3.0 (2022/6/20)

Version 3.0 provides following new features and updates.

1 Add REST API function

REST API function enables to operate NS-2250 and target devices connected to NS-2250.

With the addition of this function, http and https server have been added and granting the root privilege to extusr has got available.

The following two functions are available by using REST API function.

- CLI command function

This function enables to change configuration, acquire information and collect/search console logs of NS-2250 via REST API.

- Console access function

This function enables to execute commands to target devices connected to NS-2250 via REST API and operates using tty manage function. Several commands and option parameters have been added and the output contents of some commands have been changed because of adding this function.

Several commands and option parameters have been added and the output contents of some commands have been changed because of adding this function.

2 Expand tty manage function

The option parameters of the flowing commands have been added.

- ttysend command

The option "hex" has been added to ttysend command to continuously send multiple control characters(0x00-1F, 7F) and visualization characters(0x20-7E).

- ttylog command

The option "search" has been added to ttylog command to search the specified characters in port logs.

3 Expand SSH server function

Stronger encryption method has got available in SSH server configuration.

With the addition of this function, "set sshd strong_encryption" command has been added and the output contents of some commands have been changed.

4 Fix bug unavailable command via root login(external authentication)

The bug that some commands are unavailable when login as root privilege using external authentication has been fixed.

5 Fix bug NETDEV WATCHDOG

The bug that the communication of network interface is unavailable by NETDEV WATCHDOG that rarely occurs under high load has been fixed.

6 Respond to TCP timestamp option vulnerability

Following vulnerability has been addressed.

CVE-2005-0356

The vulnerability that TCP connection can be reset by the invalid packet of TCP timestamp option.

Version 2.2 (2020/10/30)

Version 2.2 provides following new features and updates.

1 Add SNMP Version 3 function

SNMP Version 3 has been supported for the Get request from SNMP server and Trap transfer. Contents of MIB and Trap are same as Version 1 and Version 2(2c).

Specifications of SNMP Version 3 are as follows.

Item	Detail
Authentication algorithm	HMAC-MD5-96 / HMAC-SHA-96
Encryption algorithm	DES-CBC / AES128-CFB

Following commands have been added or expanded because of adding this function.

Command	Detail
set snmp engineid	Configure the snmpEngineID notified in SNMP Version 3.
set snmp user name	Configure the user, authentication algorithm and encryption algorithm used in SNMP Version 3.
set trap manager	Configure the SNMP server and version to send SNMP trap. "Version 3" can be specified as SNMP version.

2 Expand supported IPv6 function

The functions available in IPv6 communication have been expanded.

The functions corresponding to IPv6 depend on system software version as follows.

Category	Function	v1.3 and above	v2.2 and above
Dowt cocco	Port server	0	0
Port access	Port log sending(SYSLOG/NFS/FTP/Mail) - o		0
	DNS client	0	0
	Static routing	0	0
Management	Telnet/SSH server	0	0
	Telnet client	0	0
	FTP/SFTP server	FTP - / SFTP o	FTP o / SFTP o

	Bonding	0	0
	SNTP client	-	0
	SNMP agent	-	0
	SYSLOG client	-	0
FTP/TFTP client		-	0
	Access control(allowhost)	0	0
	RADIUS authentication/accounting	-	0
Security TACACS+		-	0
	Firewall(ipfilter)	-	0
	IPsec	-	-

3 Fix bug related to SNMP response

The bug that NS-2250 sends wrong response to SNMP get request for "IF-MIB ifLastChange" has been fixed.

NS-2250 does not support "IF-MIB ifLastChange" and always returns "0" regardless of the type of interfaces.

Version 2.1 (2019/10/18)

Version 2.1 provides following new features and updates.

1 Supporting SSH transparent connection (sshxpt)

SSH transparent connection (sshxpt) has been added to the port server function, enabling transparent communication with target devices by specifying the TCP port number assigned to each serial port of NS-2250. It also enables to operate third-party Ansible modules to work via NS-2250

Specifications of SSH transparent connect function are as follows.

Item	Detail
	The sshxpt option in the set portd tty session command activates the
Activation	TCP port for sshxpt on the specified serial port.
User	To use this function, it requires creating new users in portusr group
USEI	and configuring the serial ports accessible to the user.
	Starting TCP port number can be changed by "set portd sshxpt"
TCP port	command. The default port number starts from 9301 and the
	consecutive port numbers are assigned to each serial port.
Protocol	This function has to be used via SSH and it is unable to connect via
Protocol	Telnet or Console.
Operation when starting	Line feed code specified by "set portd tty connted send_nl" command
the connection	is sent when starting the sshxpt connection.

2 Expand exclusion between portd normal session and tty manage function

Exclusion between portd normal session and tty manage function can be disabled by "set portd service exclusive" command.

When the exclusive function is enabled (default setting), users can not access target devices when a session of portd normal (rw session) or tty manage function already exists.

When the exclusive function is disabled, there is no exclusion for each session.

Verification gets easier because of this function.

3 Expand tty manage function

- "show log ttymanage send" command

Users can confirm the commands which are sent to target devices using tty manage function.

- Control character sending function

Users can send control characters using tty manage function.

33 kinds of control characters from "Ctrl-@" (0x00) to "Ctrl-_" (0x1f), and "DELETE" (0x7f) are available.

4 Change identification character of SSH protocol version

Identification character of SSH protocol version has been changed to "SSH-2.0-port_sshd".

5 Fix bug related to listen port

The bug that makes TCP port for direct mode session opened has been fixed.

This bug occurs when the specific commands are executed after "set portd tty session" command with select mode.

6 Fix bug tty manage function

The bug that control characters and subsequent commands might not be sent to target devices when specifying control characters in "input" option using tty manage function has been fixed.

7 Respond to Linux Kernel (TCP SACK PANIC) vulnerability

Following vulnerabilities have been addressed.

CVE-2019-11477

The vulnerability that modified SACK sequences may cause an integer overflow and Kernel Panic.

CVE-2019-11478

The vulnerability that modified SACK sequences may cause a fragment to TCP retransmission queue.

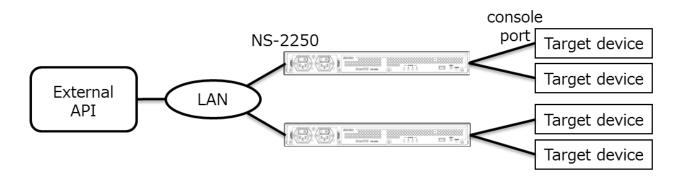
Version 2.0 (2019/4/12)

Version 2.0 provides following new features and updates.

1 Supporting tty manage function

tty manage function has been added that allows to change the settings and obtain information of target devices connected to the serial ports of NS-2250. This function enables to operate the target devices using external API or orchestration tool.

Creating new users in extusr group and enabling tty manage function is required before using this function.



Specifications of tty manage function are as follows.

Item	Detail
User	To use this function, it requires creating new users in extusr group and granting tty manage permission. If you do not have tty manage privileges, you will have the same privileges as a user in the normal group. When executing commands such as "ttysend" and "ttylog", you must configure the serial ports accessible to the user. Up to 10 users in extusr group can be registered. (UID: 401-410)
Activation	This function will be enabled by "enable ttymanage" command.
Protocol	This function has to be used via SSH and it is unable to connect via Telnet or Console.
Command	Following operations can be executed after logging in as auser in extusr group. "ttysend" command: sending and receiving characters "ttylog" command: displaying and deleting port logs
Access to target devices	Only one command, such as ttysend, can be executed at a time on

	one serial port of NS-2250.
	Users can not access target devices using tty manage function when
Exclusion with portd normal session	portd normal sessions (rw session) already exist and vice versa.
	Users can not access target devices using portd normal sessions
	when the session of tty manage function exists.
	portd monitor sessions (ro session) are exceptional for this exclusion.

2 Add new commands and option parameters

- An option parameter of "disconnect" command

Users can disconnect the sessions of normal user, extusr and root user by specifying terminal device number as an option parameter of "disconnect" command after confirming the terminal device number with "show user login" command.

- An option parameter of "show interface" command

Users can confirm the individual interface information of NS-2250 by specifying the interface as an option parameter of "show interface" command.

In addition to the above commands, new commands and option parameters have been added and the output of some commands has been changed in accordance with the addition of the tty manage function.

3 Add error message when detecting RTC abnormality

The error message is output to the console logs when RTC error is detected.

4 Fix bug related to the port number of Mail server

The bug that caused the port number of Mail server not being deleted when the Mail server setting registered as the destination of the port logs was deleted has been fixed.

5 Respond to DoS vulnerability due to resource depletion

Following vulnerability has been addressed.

CVE-2018-5391

The vulnerability that a denial of service condition may be caused by receiving specially crafted IP fragments is modified.

Version 1.3 (2017/4/14)

Version 1.3 provides the following new features and fixes.

1 Support for IPv6

In this version, IPv6 is added to run the NS-2250 in the IPv6 network.

It supports IPv4/IPv6 dual stack. The functions corresponding to IPv6 are followings.

Category	Function	State
Dark access	Port server	0
Port access	Port log sending(SYSLOG/NFS/FTP/Mail)	-
	DNS client	0
	Static routing	0
	Telnet/SSH server	0
	Telnet client	0
Managamant	FTP/SFTP server	FTP - / SFTP o
Management	Bonding	0
	SNTP client	-
	SNMP agent	-
	SYSLOG client	-
	FTP/TFTP client	-
	Access control(allowhost)	0
Security	RADIUS authentication/accounting	-
	TACACS+	-
	Firewall(ipfilter)	-
	IPsec	-

The default value of IPv6 is "disable", and IPv6 address is not set.

After enable IPv6 by the "create ip6" command, set IPv6 address by the "set ip6addr" command.

2 Change the operating specification when accessing the port server by telnet

In the case of using in the select mode, even if being set to deny the telnet access by not specifying "telnetd/portd telrw/portd telro" in the "create allowhost" command the port select menu is displayed but change the operating specification not to be displayed.

3 Change the specification of sending the mail

Change the specification to insert the DATE/FROM data in the SMTP header when sending the port log by mail.

4 Change the specification of the "traceroute" command

When the DNS server is set in the setting of the NS-2250 the IP address in the output result of the "traceroute" command is displayed to convert to the hostname, but change the specification to be displayed in the form of the IP address.

If there is no response from the DNS server the "traceroute" command becomes not to be kept waiting until the timeout elapsing.

5 Fix for the DoS vulnerability

Fix the following vulnerabilities.

CVE-2017-5970

The vulnerability that the kernel may crash because of receiving the packet whose IP option is modified.

CVE-2017-6214

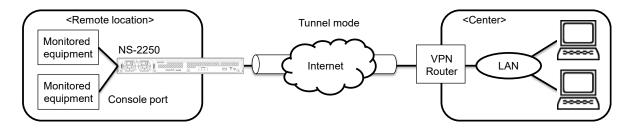
The vulnerability that an infinite loop may occur because of receiving the TCP packet in which the URG flag is set.

Version 1.2 (2016/10/28)

Version 1.2 provides the following new features and fixes.

1 Support for IPsec encryption

This version added IPsec to encrypt between the NS-2250 and VPN routers. The connection mode supports to both IPsec Initiator and Responder. It supports cryptographic key authentication with pre-shared key (PSK), and the maximum number of connections is 8.



The below table shows the connection mode and the operation mode as well as the number of the available connections.

Item	Description
Connection mode	Cryptographic key authentication by the pre-shared key (PSK)
Operation mode	Tunnel mode
The number of the	Max. 8 connections.
available connections	The configuration to establish the IPsec connection by the
	opposite network (subnet) is required.
Monitoring	Detect disconnection of tunnel interface by DPD
Others	NAT traversal (UDP capsuling for ESP)

NS-2250 supports the following IKE ISAKMP-SA (Phase1).

Item	Description
IKE protocol	IKEv1/IKEv2
Encryption algorithm	3DES/AES128/AES128CTR/AES256
Authentication algorithm	MD5/SHA1
DH group	2(1024bit)/5(1536bit)/14(2048bit)
ISAKMP-SA life time	3600∼86400 sec. (Default: 10800 sec.)

NS-2250 supports the following IPsec-SA (Phase2)

	9 ()
Item	Description
Encryption algorithm	3DES/AES128/AES128CTR/AES256
Authentication algorithm	HMAC-MD5/HMAC-SHA1
DH group (during PFS)	2(1024bit)/5(1536bit)/14(2048bit)
IPsec-SA life time	3600∼86400sec. (Default: 3600 sec.)

2 Support for Firewall (ipfilter)

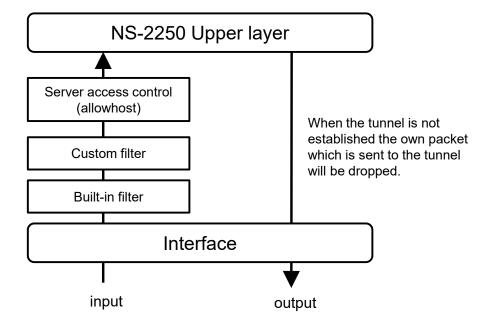
Firewall (ipfilter) has been added to enhance security. It supports built-in filters and custom filters on the receiving interface. With the Firewall you can achieve the access control by respective filter conditions such as IP address, protocol type and port number.

The maximum number of registrations is 64 entries for the NS-2250.

	Item	Description
Filter Type	Built-infilter (receive)	The built-in filter is a filter which is configured in the system in advance. It accepts the following received packets. (1) Return packet for packet sent by NS-2250 The following packets are also subject to this filter. • SYN/ACK and ACK packet at 3-way handshake • FIN, FIN+ACK and RST packet at end of session • TCP connection request packet (SYN) of FTP-DATA session (passive) when accessing ftpd function • TCP connection request packet (SYN) of FTP-DATA session (active) when ftp command is executed • IKE packet after establishing ISAKMP-SA • ESP packet after establishing IPSEC-SA • ICMP error message packet (2) Packet sent out from loopback device of NS-2250 Triggered by enabling the Firewall. (Default: disable) Deleting or modifying the built-in filter is not possible.
	Custom filter (receive)	User configurable filter processed at the input of the interface. Processed after the built-in filter. Max. 64 entries can be stored.

Filter condition	Interface	eth1: LAN1 port
		eth2: LAN2 port
		bond1: Bonding port
	IP address	SA: Source IP address
		DA: Destination IP address
	Protocol	ICMP: ICMP type(0-255)
		TCP: TCP port number(1-65535)
		UDP: UDP port number(1-65535)
		ESP: ESP protocol
	Processing	accept: accept the packet
		drop: drop the packet

When Firewall (ipfilter) become enabled each filter will be evaluated in the order shown below.



3 Enhancement for escape character of Telnet client

In previous version, the escape character of Telnet client was fixed to Ctrl +]. In this version, you can change and disable the escape character. Even if you use Telnet login via jump server many times, you will be able to perform operations such as disconnecting Telnet sessions. This function can be used with "set telnet cmdchar" command.

4 Support for function to change Interface MTU

The function to change the Interface MTU was added. This function can be used with "set ipinterface mtu" command.

5 Fix for Off-Path TCP Exploits vulnerability (CVE-2016-5696)

The TCP protocol is implemented according to RFC 5961 to limit the amount of Challenge ACK transmission in preparation for DOS attacks. This version responded to vulnerabilities that may be subject to attacks of connection disconnection and data injection using the restriction.